ENVIRONMENTAL PRODUCT DECLARATION BEHR PRO® HIGH BUILD PRIMER

INTERIOR PRIMER



Shown above: BEHR PRO® High Build Primer is a GREENGUARD® Gold certified, waterbased interior primer that combines skim-coating and priming steps into one spray application. BEHR Paint Company

Behr Paint Company, producer of BEHR[®] and KILZ[®] products, is one of the largest manufacturers and suppliers of paint, primers, stains and surface finish products to do-it-yourselfers and professionals. Sustainability is a core concept of our business strategy and culture ensuring top economic, social and environmental performance. Behr Paint Company's commitment to sustainability, quality, value, and performance has driven our desire for innovation and transparency. The creation of a Life Cycle Assessment (LCA) report and Environmental Product Declaration (EPD) allows us to continually improve our operations and illustrate a complete story behind our products.

To learn more, visit behr.com and kilz.com



In order to support comparative assertions, this EPD meets all comparability requirements stated in ISO 14025:2006. However, such differences in certain assumptions, data quality, and variability between LCA data sets may still exist. As such, caution should be exercised when evaluating EPDs from different manufacturers, as the EPD results may not be entirely comparable. Any EPD comparison must be carried out at the building level per ISO 21930 guidelines. The results of this EPD reflect an average performance by the product and its actual impacts may vary on a case-to-case basis.



BEHR PRO[®] High Build Primer



According to ISO 14025, and ISO21930

EPD PROGRAM AND PROGRAM OPERATOR NAME, ADDRESS, LOGO, AND WEBSITE	UL Solutions 333 Pfingsten Rd, Northbrool	www.ul.com k IL, 60062 www.spot.ul.com	
GENERAL PROGRAM INSTRUCTIONS AND VERSION NUMBER	Program Operator Rules v 2.	7 2022	
MANUFACTURER NAME AND ADDRESS	Behr Process LLC 1801 E St Andrew PI, Santa J	Ana, CA 92705	
DECLARATION NUMBER	4791080617.114.1		
DECLARED PRODUCT & FUNCTIONAL UNIT OR DECLARED UNIT	1m ² of covered and protected drying	d substrate for a period of 60 years with 97% opacity after	
REFERENCE PCR AND VERSION NUMBER	PCR for architectural coating	: NAICS 325510, NSF (2022)	
DESCRIPTION OF PRODUCT APPLICATION/USE	Interior Primer		
PRODUCT RSL DESCRIPTION (IF APPL.)	5 years market life used over	a 60 year estimated building life	
MARKETS OF APPLICABILITY	North America		
DATE OF ISSUE	August 26, 2024		
PERIOD OF VALIDITY	5 Years		
EPD TYPE	Product-specific		
RANGE OF DATASET VARIABILITY	N/A		
OVERALL DATA QUALITY ASSESSMENT SCORE	Very good		
EPD SCOPE	Cradle to grave		
YEAR(S) OF REPORTED PRIMARY DATA	2021		
LCA SOFTWARE & VERSION NUMBER	Sphera's LCA for Experts (fk	a GaBi) v10.7.0.183	
LCI DATABASE(S) & VERSION NUMBER	Sphera's Managed LCA Con	ntent (fka GaBi) 2023.1	
LCIA METHODOLOGY & VERSION NUMBER	IPCC AR5, TRACI 2.1, CML	2001 (2013)	
		NSF International	
The PCR review was conducted by:		PCR Review Panel	
		ncss@nsf.org	
This declaration was independently verified in accor	dance with ISO 14025: 2006.		
INTERNAL X EXTERNAL	Cooper McCollum Cooper McCollum, UL Solutions		
This life cycle assessment was conducted in accord the reference PCR by:	Sphera		
This life cycle assessment was independently verified 14044 and the reference PCR by:	Mwildmauer, WAP Sustainability		



BEHR PRO® High Build Primer



According to ISO 14025, ISO 21930

LIMITATIONS

Exclusions: EPDs do not indicate that any environmental or social performance benchmarks are met, and there may be impacts that they do not encompass. LCAs do not typically address the site-specific environmental impacts of raw material extraction, nor are they meant to assess human health toxicity. EPDs can complement but cannot replace tools and certifications that are designed to address these impacts and/or set performance thresholds – e.g. Type 1 certifications, health assessments and declarations, environmental impact assessments, etc.

Accuracy of Results: EPDs regularly rely on estimations of impacts; the level of accuracy in estimation of effect differs for any particular product line and reported impact.

<u>Comparability</u>: EPDs from different programs may not be comparable. Full conformance with a PCR allows EPD comparability only when all stages of a life cycle have been considered. However, variations and deviations are possible". Example of variations: Different LCA software and background LCI datasets may lead to differences results for upstream or downstream of the life cycle stages declared.





According to ISO 14025, ISO 21930

1. Product Definition and Information

1.1. Description of Company/Organization

Founded in 1947, Behr Paint Company's unwavering commitment to quality, innovation, and value has helped foster their growth into one of the largest manufacturers of paints, primers, decorative finishes, stains, surface preparation and application products for DIYers and professionals in North America. With operations in the United States, Canada, and Mexico, this Santa Ana, California based company has worked diligently to deliver the quality brands, BEHR®, KILZ®, and WHIZZ® to meet the coating, color, and application needs of consumers, designers and professional paint contractors resulting in BEHR® becoming one of the most trusted brands in America. BEHR® paint delivers superior value at every price point so everyone can transform their space into the look they want, with the colors they love.

1.2. Product Description

Product Identification

BEHR PRO® High Build Primer is a water-based interior primer recommended for new and previously coated drywall and plasterboard walls and ceilings. Spray application can save time by combining the skim coat operation with the prime application. It helps hide minor surface defects, minimizes joint banding & photographing and equalizes the porosity of the surface. BEHR PRO® High Build Primer is GREENGUARD® GOLD certified offering a primer that meets or exceeds environmental and performance requirements. BEHR PRO® High Build Primer is available in 5-gallon sized containers.

Product Specification

	Table 1. Specifications for BERK PROW High Build Primer								
	FILL /		0/ 001100	0/ 001 100	FILM	FILM			
SKU	MAX TINT LOAD	RESIN TYPE	% SOLIDS BY VOLUME	% Solids by Weight	THICKNESS @ 75 SQ FT/GL	THICKNESS @ 100 SQ FT/GL	Viscosity (KU)		
PR040	640 fl oz 0 fl oz	PVA	41% ± 2%	61% ± 2%	Wet: 21.3 mils Dry: 8.8 mils	Wet: 16.0 mils Dry: 6.6 mils	120 – 130		

Table 1 Specifications for REHP PPO® High Build Primer



BEHR

BEHR PRO® High Build Primer



According to ISO 14025, ISO 21930

1.3. Application

Recommended application information for BEHR PRO® High Build Primer is as follows:

Brush: Not recommended

Roller: Not recommended

Airless Spray:

Tip: .019" - .021" **Filter:** Remove **Fluid Pressure:** 1,400 – 2,400 psi

Thinning: DO NOT THIN. Product is formulated for use at package consistency only.

The VOC emissions associated with each SKU after application are all <0.22 mg/m³. The method used to determine this was the California Department of Public Health (CDPH) standard test method, a revised and expanded standard based on California Specification 01350. VOC content in g/L is shown in Table 2.

Table 2. VOC content (g/L)

	PR040 – High Build Primer
VOC (g/L of paint)	9.24

1.4. Material Composition

The material composition of the product is shown in Table 3.

Table 3. Material composition range in weight % for BEHR PRO® High Build Primer

MATERIAL	PR040
Resin/Binder	15 – 20%
Additive	1 – 5%
Biocide	0.1 – 1%
Extender Pigment	40 - 45%
Pigment (TiO2)	5 – 10%







BEHR PRO® High Build Primer



According to ISO 14025, ISO 21930

MATERIAL	PR040
Water	25 – 30%

1.5. Manufacturing

As shown in Figure 1, manufacturing begins with metering of raw materials, followed by the pre-mix, dispersion, and let-down steps. The finished paint is dispensed into jars, cans, and/or pails, which are then labeled, boxed, and loaded onto pallets for distribution.

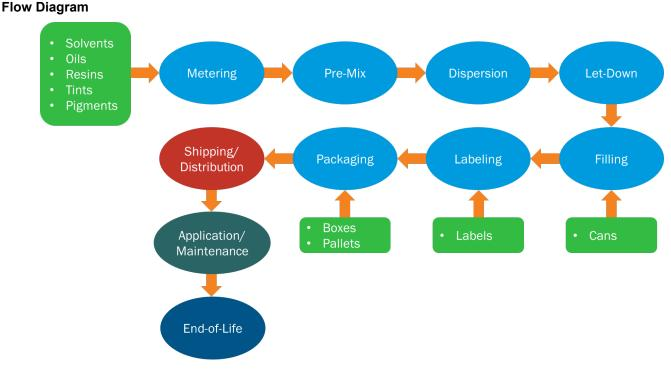


Figure 1. Flow diagram for cradle-to-grave LCA of BEHR PRO® High Build Primer

1.6. Packaging

Table 4 provides descriptions, volumes, and materials for the primary paint packaging used for BEHR PRO® High Build Primer. These packages are loaded onto heat-treated wooden pallets for distribution.







According to ISO 14025, ISO 21930

Table 4. Description of primary paint packaging					
CONTAINER	VOLUME	MATERIAL			
Pail	5 Gallon	High Density Polyethylene			

1.7. Transportation

Raw materials and packaging are transported to each of the production facilities via truck or rail. After production and packaging, the paint is sent to one of twelve distribution centers by truck before being trucked to individual The Home Depot stores. Weighted average distances are calculated for transportation from distribution centers to stores in seven different regions.

1.8. Product Installation and Use

The use stage begins when the user applies the product to a substrate. This stage does not require any energy or additional cleaning inputs, but includes the VOCs emitted during application and drying. BEHR PRO® High Build Primer is considered a low-VOC product.

1.9. Reference Service Life and Estimated Building Service Life

Per the PCR, all results declared are calculated for a market life of 5 years. The estimated building life is 60 years per the PCR.

1.10. Reuse, Recycling, and Energy Recovery

The Home Depot stores encourage customers to use PaintCare or local paint recycling programs.

1.11. Disposal

Product end-of-life occurs with the disposal of the substrate material. 100% of the waste is disposed of in a landfill at the end-of-life stage and cannot be separated from the substrate before disposal. Packaging is recovered at a rate of 6.2% for plastics, 33.9% for metals, and 80.9% for paper and corrugated material. Recovery rates represent the average fractions of waste recovered in the US.









According to ISO 14025, ISO 21930

2. Life Cycle Assessment Background Information

2.1. Functional or Declared Unit

The functional unit for the study is:

Covering and protecting 1 m² of substrate for a period of 60 years (the assumed lifetime of a building), exhibiting 97% opacity after drying

The functional unit and reference flow required for the functional unit were calculated for the market life as prescribed by the PCR. Only a market-based lifetime is utilized because primers do not merit the types of performance testing outlined in the PCR. The lifetime and reference flow are shown in Table 5.

For further technical information on BEHR PRO® High Build Primer, visit www.behr.com.

SKUSHEENBASEMARKET
LIFETIME
(YEARS)PAINT PER UNIT
AREA (KG/M2)COLORANT PER
UNIT AREA (KG/M2)PR040FlatWhite50.6140.000

Table 5. Sheen, base, market life, and reference flows for each product

2.2. System Boundary

The LCA was performed according to ISO 14040 standards. The system boundary is cradle-to-grave, and includes the following modules as defined in the PCR. The declaration covers BEHR PRO® High Build Primer sold in the North American market for the reference year 2021.





BEHR

BEHR PRO[®] High Build Primer



According to ISO 14025, ISO 21930

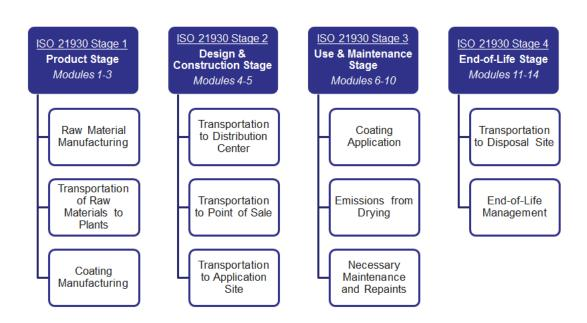


Figure 2. System boundaries for cradle to grave LCA

2.3. Estimates and Assumptions

The modeling approach makes assumptions that are prescribed by the PCR, such as in packaging disposal and recovery treatment, as well as transportation distances and use phase assumptions.

2.4. Cut-off Criteria

No cut-off criteria was defined by this study. For processes within the system boundary, all available energy and material flow data have been included in the model.

2.5. Data Sources and Quality

Primary data, for the 2021 reference year, was obtained from the one of Behr's production facilities that produce BEHR PRO® High Build Primer which is located in McDonough, GA. Background data was obtained from the GaBi 2023.1 database and is representative of the years 2012-2021. Overall, both primary and background data are representative of the product system and have been deemed very good quality.





BEHR PRO® High Build Primer



According to ISO 14025, ISO 21930

2.6. Period under Review

The period under review is 2021.

2.7. Allocation

Manufacturing inputs for the one facility was allocated to each paint product by volume.

3. Life Cycle Assessment Results

In accordance with the PCR, TRACI 2.1 impact characterization methodology is used to calculate the declared environmental impacts, except for global warming potential and abiotic resource depletion, which follow the methodology in the IPCC 5th assessment report, and CML, respectively (Table 6). Additional inventory metrics are also calculated per the guiding PCR. The declared impacts and inventory metrics are summarized in this section. The total LCIA results for market life for each impact category are provided in Table 7.

Furthermore, the results of each impact category for each stage are presented in Table 8 to Table 13. Additionally, in this section, the LCI results for each stage are presented along with the total LCI results for each impact category.

3.1. Life Cycle Impact Assessment Results

Table 6. Environmental impact categories for North America						
PARAMETER	DESCRIPTION	LCIA METHOD	Unit			
GWP	Global warming potential, fossil	IPCCC AR5 (2013)	kg CO ₂ eq.			
ODP	Stratospheric ozone layer depletion potential	TRACI 2.1	kg CFC 11 eq.			
AP	Land and water acidification potential	TRACI 2.1	kg SO ₂ eq.			
EP	Eutrophication potential	TRACI 2.1	kg N eq.			
SFP	Tropospheric ozone photochemical oxidant (smog) formation potential	TRACI 2.1	kg O₃ eq.			
ADPf	Abiotic resource potential for fossil resources	CML 2001	MJ			





BEHR PRO[®] High Build Primer



0//11	GWP	AP	EP	ODP	SFP	ADPF
SKU	KG CO₂ EQ.	κg SO ₂ eq.	KG N EQ.	к G CFC 11 EQ.	KG O ₃ EQ.	MJ
PR040	8.84E+00	7.60E-02	3.06E-03	2.54E-13	3.16E-01	1.72E+02

Table 8. GWP LCIA results for BEHR PRO® High Build Primer, per 1 m² for 60 years by market life (kg CO₂ eq.)

SKU	STAGE 1	STAGE 2	STAGE 3	STAGE 4	TOTAL
PR040	6.55E+00	2.10E+00	0.00E+00	1.86E-01	8.84E+00

Table 9. AP LCIA results for BEHR PRO® High Build Primer, per 1 m² for 60 years by market life (kg SO₂ eq.)

SKU	STAGE 1	STAGE 2	STAGE 3	STAGE 4	TOTAL
PR040	7.11E-02	3.99E-03	0.00E+00	9.07E-04	7.60E-02

Table 10. EP LCIA results for BEHR PRO® High Build Primer, per 1 m² for 60 years by market life (kg N eq.)

SKU	STAGE 1	STAGE 2	STAGE 3	STAGE 4	TOTAL
PR040	9.91E-04	6.04E-04	0.00E+00	1.46E-03	3.06E-03

Table 11. ODP LCIA results for BEHR PRO® High Build Primer, per 1 m² for 60 years by market life (kg CFC-11 eq.)

SKU	STAGE 1	STAGE 2	STAGE 3	Stage 4	TOTAL
PR040	2.33E-13	1.38E-14	0.00E+00	6.96E-15	2.54E-13

Table 12. SFP LCIA results for BEHR PRO® High Build Primer, per 1 m² for 60 years by market life (kg O₃ eq.)

SKU	STAGE 1	STAGE 2	STAGE 3	STAGE 4	TOTAL
PR040	2.28E-01	7.15E-02	2.98E-09	1.64E-02	3.16E-01



BEHR

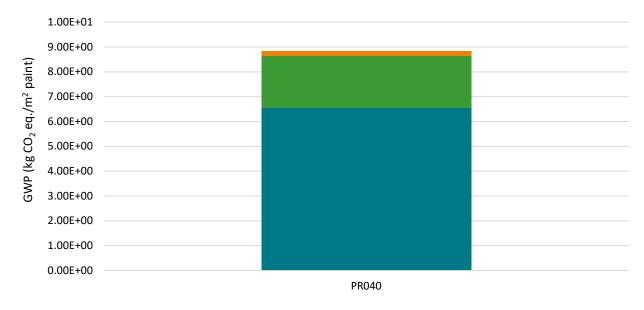
BEHR PRO® High Build Primer



According to ISO 14025, ISO 21930

Table 13. ADPf LCIA results for BEHR PRO® High Build Primer per 1 m² for 60 years by market life (MJ)

SKU	STAGE 1	STAGE 2	STAGE 3	Stage 4	TOTAL	
PR040	1.35E+02	3.52E+01	0.00E+00	1.37E+00	1.72E+02	



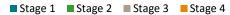


Figure 3: GWP results by stage by market life



BEHR

BEHR PRO® High Build Primer



According to ISO 14025, ISO 21930

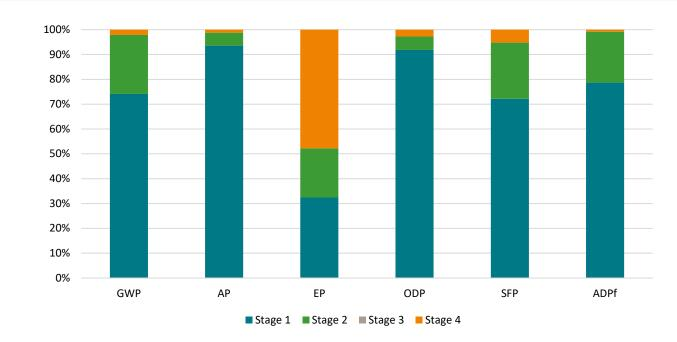


Figure 4. LCIA contribution results for PR040

3.2. Life Cycle Inventory Results

Environment

Table 14. To	Table 14. Total Resource use results for BEHR PRO® High Build Primer, per 1 m ² for 60 years by market life								
SKU	RPR _E MJ	RPR _M MJ	NRPR _E MJ	NRPR _M MJ	SM кg	RSF MJ	NRSF MJ	RE MJ	FW M ³
PR040	1.52E+01	9.75E-01	1.55E+02	2.56E+01	2.50E-03	0	0	0	4.85E-02

Table 15. RPRe results for BEHR PRO® High Build Primer, per 1 m² for 60 years by market life (MJ)

SKU	Stage 1	Stage 2	Stage 3	Stage 4	Total
PR040	1.32E+01	1.71E+00	0.00E+00	2.99E-01	1.52E+01

Table 16. RPRm results for BEHR PRO® High Build Primer, per 1 m² for 60 years by market life (MJ)

SKU	Stage 1	Stage 2	Stage 3	Stage 4	Total
PR040	9.75E-01	0.00E+00	0.00E+00	0.00E+00	9.75E-01







Table 17. NRPRe results for BEHR PRO® High Build Primer, per 1 m ² for 60 years by market life (MJ)							
SKU	Stage 1	Stage 2	Stage 3	Stage 4	Total		
PR040	1.18E+02	3.58E+01	0.00E+00	1.41E+00	1.55E+02		

SKU	Stage 1	Stage 2	Stage 3	Stage 4	Total
PR040	2.56E+01	0.00E+00	0.00E+00	0.00E+00	2.56E+01

Table 19. SM results for BEHR PRO® High Build Primer, per 1 m ² for 60) years by market life (kg)
---	-----------------------------

SKU	Stage 1	Stage 2	Stage 3	Stage 4	Total
PR040	2.50E-03	0.00E+00	0.00E+00	0.00E+00	2.50E-03

Table 20. FW results for BEHR PRO® High Build Primer, per 1 m ² for 60 years by market life (m ³)							
SKU	Stage 1	Stage 2	Stage 3	Stage 4	Total		

SKU	Stage 1	Stage 2	Stage 3	Stage 4	Total
PR040	3.79E-02	1.04E-02	0.00E+00	1.17E-04	4.85E-02

Table 21. Total output and waste results for BEHR PRO® High Build Primer, per 1 m² for 60 years by market life

SKU	HWD %	NHWD %
PR040	0.39%	99.61%

Table 22. Waste results for BEHR PRO® High Build Primer, per 1 m² for 60 years by market life

SKU	Waste	Stage 1	Stage 2	Stage 3	Stage 4	Total
DB040	HWD	38.05%	0.00%	0.00%	0.00%	0.39%
PR040	NHWD	61.95%	0.00%	0.00%	100.00%	99.61%





BEHR PRO[®] High Build Primer



According to ISO 14025, ISO 21930

Table	Table 23. Energy resource use results for BEHR PRO® High Build Primer, per 1 m ² for 60 years by market life										
SKU	BIO ENERGY	Fossil Energy	Hydro/Wind Energy	NUCLEAR ENERGY	OTHER RENEWABLE ENERGY	NON- RENEWABLE ENERGY RESOURCES	Renewable energy resources				
	MJ	MJ	MJ	MJ	MJ	KG	KG				
PR040	3.62E-08	1.72E+02	4.67E+00	8.86E+00	1.15E+01	4.68E+00	-6.21E-07				

Table 24. Bio-energy results for BEHR PRO® High Build Primer, per 1 m² for 60 years by market life (MJ)

SKU	Stage 1	Stage 2	Stage 3	Stage 4	Total
PR040	3.19E-08	-4.57E-11	0.00E+00	4.36E-09	3.62E-08

Table 25. Fossil energy results for BEHR PRO® H	igh Build Primer, per 1 m ² for 60	vears by market life (M.I)
Table 23. 1 03311 energy results for DETIX 1 1000 11	ign Dunu i mnei, pei i m ioi oo	years by market me (mo)

				•	•
SKU	Stage 1	Stage 2	Stage 3	Stage 4	Total
PR040	1.35E+02	3.52E+01	0.00E+00	1.37E+00	1.72E+02

Table 26. Hydro/ Wind energy results for BEHR PRO® High Build Primer, per 1 m² for 60 years by market life (MJ)

SKU	Stage 1	Stage 2	Stage 3	Stage 4	Total
PR040	4.29E+00	3.05E-01	0.00E+00	7.11E-02	4.67E+00

Table 27. Nuclear energy results for BEHR PRO® High Build Primer, per 1 m² for 60 years by market life (MJ)

SKU	Stage 1	Stage 2	Stage 3	Stage 4	Total
PR040	8.21E+00	6.08E-01	0.00E+00	3.55E-02	8.86E+00

Table 28. Other energy results for BEHR PRO® High Build Primer, per 1 m² for 60 years by market life (MJ)

	•••			-	• • • •
SKU	Stage 1	Stage 2	Stage 3	Stage 4	Total
PR040	9.91E+00	1.40E+00	0.00E+00	2.28E-01	1.15E+01



BEHR

BEHR PRO® High Build Primer



According to ISO 14025, ISO 21930

Table	29. Non-renewab	le resource result	s for BEHR PRO®	High Build Prime	r, per 1 m² for 60	years by market life	e (kg)
	SKU	Stage 1	Stage 2	Stage 3	Stage 4	Total	

380	Jager	Stage Z	Slage 3	Jlage 4	iotai
PR040	3.51E+00	1.13E+00	0.00E+00	3.88E-02	4.68E+00

Table 30. Renewable resource results for BEHR PRO® High Build Primer, per 1 m² for 60 years by market life (kg)

SKU	Stage 1	Stage 2	Stage 3	Stage 4	Total
PR040	1.39E-07	7.61E-11	0.00E+00	-7.60E-07	-6.21E-07

4. Additional Environmental Information

4.1. Environmental Activities and Certifications



GREENGUARD Certification

BEHR PRO® High Build Primer is GREENGUARD and GREENGUARD Gold Certified. This thirdparty certification assures our paints are low-emitting and contribute to healthy indoor environments.

GREENGUARD Certification establishes acceptable indoor air standards for indoor products, environments, and buildings. GREENGUARD Gold Certification offers stricter certification criteria, considers safety factors to account for sensitive individuals (such as children and the elderly), and ensures that a product is acceptable for use in environments such as schools and healthcare facilities.

GREENGUARD certified products are referenced standards in numerous sustainable building initiatives including Leadership in Energy and Environmental Design (LEED[®]), Collaborative for High Performance Schools (CHPS), Green Guide for Health Care (GGHC), Sustainable Building Industry Council (SBIC) and many others. For more information on the GREENGUARD Certification Program emission standards visit greenguard.org.

4.2. Further Information

For further information visit behr.com and kilz.com.







According to ISO 14025, **ISO 21930**

5. References

LCA EF 2023	Sphera Solutions Inc; Life Cycle Assessment for Experts: Software-System and Database for Life Cycle					
	Engineering. Chicago, IL, USA, 1992-2023. https://sphera.com/life-cycle-assessment-lca-database/					
IPCC 2013	IPCC. (2013). Climate Change 2013: The Physical Science Basis. Genf, Schweiz: IPCC.					
ISO 14025	ISO 14025:2011-10 Environmental labels and declarations - Type III environmental declarations -					
	Principles and procedures					
ISO 14040	ISO 14040:2009-11 Environmental management - Life cycle assessment - Principles and framework					
ISO 14044	ISO 14044:2006-10 Environmental management - Life cycle assessment - Requirements and					
	guidelines					
NSF 2015	NSF. (2015). Product Category Rule (PCR) for Architectural Coatings. USA: NSF:					
	https://d2evkimvhatqav.cloudfront.net/documents/pcr_architectural_coatings_2022_ext.pdf?v=1657221					
	<u>210</u>					
USEPA 2012	NUS Environmental Protection Agency. (2012). Tool for the Reduction and Assessment of Chemical					
	and other Environmental Impacts (TRACI) – User's Manual. Washington, D.C.: U.S. EPA.					
USEPA 2020	US Environmental Protection Agency. (2015, June). Advancing Sustainable Materials Management:					
	2018 Tables and Figures. Assessing Trends in Material Generation, Recycling and Disposal in the					
	United States. Retrieved from US EPA: https://www.epa.gov/sites/default/files/2021-					
	01/documents/2018_tables_and_figures_dec_2020_fnl_508.pdf					

6. Contact Information

6.1. Study Commissioner			
	Behr Paint Company		



Behr Paint Company

Phone number: (714) 545-7101

Email: kbird@behr.com

1801 E. St. Andrew Place, Santa Ana, CA 92705

www.behr.com



BEHR

BEHR PRO® High Build Primer



According to ISO 14025, ISO 21930

6.2. LCA Practitioner

Sphera Solutions Inc.



servicequality@sphera.com

130 E Randolph St #2900. Chicago, IL 6060

www.sphera.com

